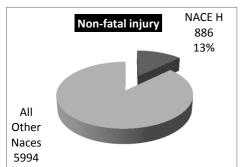


NACE H - Transportation and storage 2009

Non-fatal by occupation		
Labourers in mining, construction, manufacturing and transport	399	45%
Drivers and mobile-plant operators	129	14.6%
Customer service	55	6.2%
Office clerks	40	4.5%
All other	263	29.7%

Non-fatal trigger		
Manual Handling	316	35.7%
Fall on same level (slip, stumble etc)	172	19.4%
Loss of control of means of transport or handling equipment	54	6.1%
Body movement (no physical stress)	71	8.0%
All other	273	30.8%

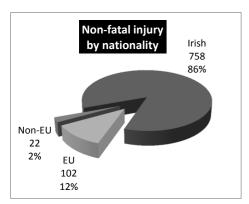


Non-fatal by work env.		
Area for storage, loading / unloading	151	17%
Aboard aircraft	109	12.3%
Public thoroughfare (e.g. roads, parking areas)	103	11.6%
Other public area	86	9.7%
All other	437	50%

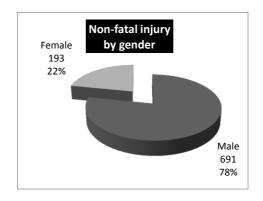
220	24.8%
136	15.3%
63	7.1%
60	6.8%
407	45.9%
	136 63 60

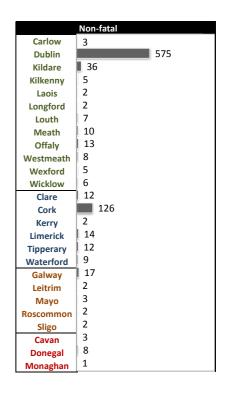
Non-fatal injury type		
Sprains and strains	498	56.2%
Superficial injuries	138	15.6%
Closed fractures	77	8.7%
Open wounds	35	4%
All other	138	15.6%

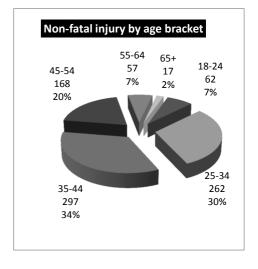
Non-fatal body part		
Back, including spine and vertebra in the back	257	29%
Ankle	63	7.1%
Shoulder and shoulder joints	61	6.9%
Leg, including knee	59	6.7%
All other	446	50.3%

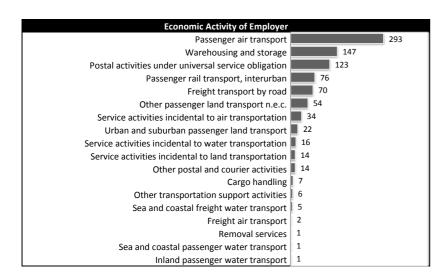


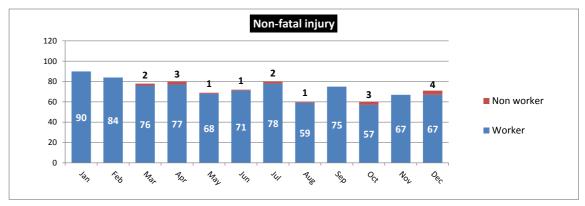
Non-fatal: 'How injured'		
Physical strain - on musculoskeletal system	425	48%
Horizontal motion, crash on or against	124	14%
Collision with object (including vehicles) - injured person was moving	90	10.2%
Vertical impact (resulting from fall)	62	7%
All other	185	20.9%











For further information and statistics, refer to the Summaries of Workplace Injury, Illness and Fatality Statistics which can be found at: http://www.hsa.ie/eng/Publications_and_Forms/Publications/Corporate/